idealwindowsolutions

OR i GINAL





INTRODUCING THE ORIGINAL COLLECTION

The ORiGINAL foam filled composite door is thermally efficient by design and offers a truly appealing entrance for any home.

With a high-definition smooth or grained glass-reinforced plastic (GRP) outer skin, the door will look stunning for years to come.

When it comes to colour, the choice is endless. Not only can you choose from a range of standard and premium colours, but you can also find the ideal colour using our colour matching PAiNT technology.





WHAT IS A **COMPOSITE DOOR?**

A composite door is constructed using a combination of materials. Typically, the core of a composite door consists of materials such as timber, PVC-U, insulating foam, and glass-reinforced plastic (GRP) skins. These materials are fused together under high pressure and heat to create a strong, resilient, and nice looking door.

FEATURES & BENEFITS

Composite doors have several standout features and benefits, making them a preferred choice for modern homes:

Durability

The combination of materials in composite doors makes them highly resistant to weathering, warping, and fading. They are less prone to denting and scratching compared to traditional wooden doors.

Security

Security is a top priority for any homeowner. Composite doors are incredibly robust and difficult to break through, offering excellent protection against intruders.

Energy Efficiency

Composite doors are excellent insulators, helping to maintain a comfortable indoor temperature by minimizing heat loss. This can lead to reduced energy bills and a smaller carbon footprint.

Low Maintenance

Unlike wooden doors that require regular painting or varnishing, composite doors are virtually maintenance-free. A simple wipe-down with soapy water now and then is usually sufficient to keep them looking pristine.

Variety of Designs

Composite doors come in a wide range of styles, colours, and finishes to suit any aesthetic. From classic to contemporary, there's a composite door to complement every home.

Weather Resistance

Given their robust construction, composite doors offer exceptional resistance to the elements, making them ideal for locations prone to harsh weather conditions.




ORIGINAL COLLECTION

Available in three style ranges, allowing you to design a focal point for your home to reflect your personality.



TRADITIONAL SERIES



CONTEMPORARY SERIES



DESIGNER SERIES

DOOR STYLE AVAILABILITY

The table below details our available door styles in specific slab finishes.

	SERIES		DESIGNER			CONTEMPORARY		TRADITIONAL					
	SLAB FINISH	MONZA II	ENZO	LINKS	FLUSH	GLENMAN	ST MARK	PANELLED	FARMHOUSE	EATON			
	Augusta	•	•	•	•				•				
	Augusta Long	•	•	•	•				•				
	Belfry 1, 3				•				•				
	Birkdale							•					
	Carnoustie				•			•	•				
	Chantilly				•				•				
	Colonial							•					
	Copenhagen			•									
	Barcelona				•								
	Gleneagles, Grid					•							
	lnox Barcelona			•									
	lnox Lyon			•									
	Inox Monaco			•									
	lnox Munich			•									
	Inox Nice			•									
	Knightsbridge, Solid									•			
	Lytham, Grid				•			•	•				
DOOR STYLE	Merion, Grid								•	•			
DOOR	Muirfield, Solid							•					
	Oakmont	•		•	•				•				
	Penina							•					
	Pevero				•				•				
	Pinehurst							•					
	Portrush, Portrush Sunburst							•					
	Riviera, Riviera Sunburst							•					
	Saunton				•				•				
	Seminole 3, 4, 5				•				•				
	Solid	•	•		•	•	•	•	•	•			
	Square 3, 4, 5	•		•									
	St Mark				•		•		•				
	Sunningdale			•	•				•				
	Tatton, Grid									•			
	Troon							•					
	Turnberry, Grid							•					
	Valderamma			•	•				•				
	Villamoura			•	•				•				

6 ORIGINAL COLLECTION ORIGINAL COLLECTION



ENDLESS

POSSIBILITIES


Exclusive Glazing Cassettes


The ORiGINAL® composite door range uses FLiP®, an exclusive glazing cassette system with revolutionary Foam in Place technology that delivers a superior seal and aesthetic. We also offer the unique Inox™ cassette system finished in stainless steel or black matt finish.

FLiP® Technology

The pre-applied foam in place technology creates a superior seal that prevents any water ingress.







Standard

with a moulded design and a woodgrain finish to door design.

Flat Grained

Be eclectic by combining a woodgrain finish with a modern squared-off flat profile that complements a contemporary Flush or designer Monza II door.

Flat Stipple

The modern one, with a squared-off flat profile and smooth stippled finish that perfectly matches Links, our aluminiumeffect composite door.

Inox™

For a more European look, choose the stunning Inox™



Be sure it's secure with Kubu Smart Security.



Our range of ORiGINAL doors are built to work with multi award-winning Kubu Smart Security Sensors. The sensors, which can be purchased independently, are easy to install and are completely concealed within the door frame, so your new door can be Smart while still looking smart.

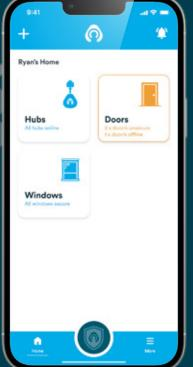
Kubu monitors the security status of your door in real time and will send you a notification via a dedicated app if it's not secure, giving you the opportunity to put things right. It also links up with Alexa, and other Smart Home products to create actions such as turning your lights on when the door is opened.











Smart Sensors

Our first-of-its-kind door sensor, fits seamlessly into your door lock that 'Works with Kubu®', remaining completely concealed to maintain the aesthetics of the door, while adding the benefits of Smart technology.



Smart Sensors

- Completely Concealed
- Calibration FREE
- Locked/Unlocked/Open/Closed/Vented
- **© Tamper Detection Built-In**



Smart Alerts

- Instant Status Updates
- SureSecure™ Geofence Alerts
- **Scheduled Notifications**
- **Family Sharing**



Smart Controls

- Fully Smart Home Integrated
- Works with Most Major Smart-Tech Brands
- O Controlled with the Kubu® Smart Phone App
- Activates Automations at the Turn of a Key



Be Sure It's Secure.













High-Security Multi-Point Lift-Lever Door Lock, Equipped for Smart Security

Boasting the largest chamfered hooks and centre deadbolt in the UK, this unique combination delivers class leading security, compression performance, and ease of use for doors manufactured from uPVC, timber and modern composite materials.

Designed to work seamlessly with Kubu Smart Security sensors, the Avantis MPL not only provides premium physical security, but industry leading Smart Security too.











High-Performance Auto-Firing Multi-Point Door Lock, Equipped for Smart Security

Ideal for heritage style doors or those with pull-bar handles, the Avantis MagnaBolt is the only AutoLock on the market developed to work with Kubu Smart Security sensor technology.

Engineered to reduce operating forces to almost zero, the clever combination of self-lubricating polymers, stainless steel, and zinc-coupled with an innovative bolt and keep design, ensures incredibly smooth operation and exceptional security.























AVantis

DOOR COLOURS



Door colours shown in the brochure should be used for guidance only. To ensure you are getting the right colour on your door, ask for your colour swatch today.

STANDARD RANGE

A range of 11 external colours with white interior as standard. Coloured both sides is a cost option.
























Slate

9016 Traffic White











































































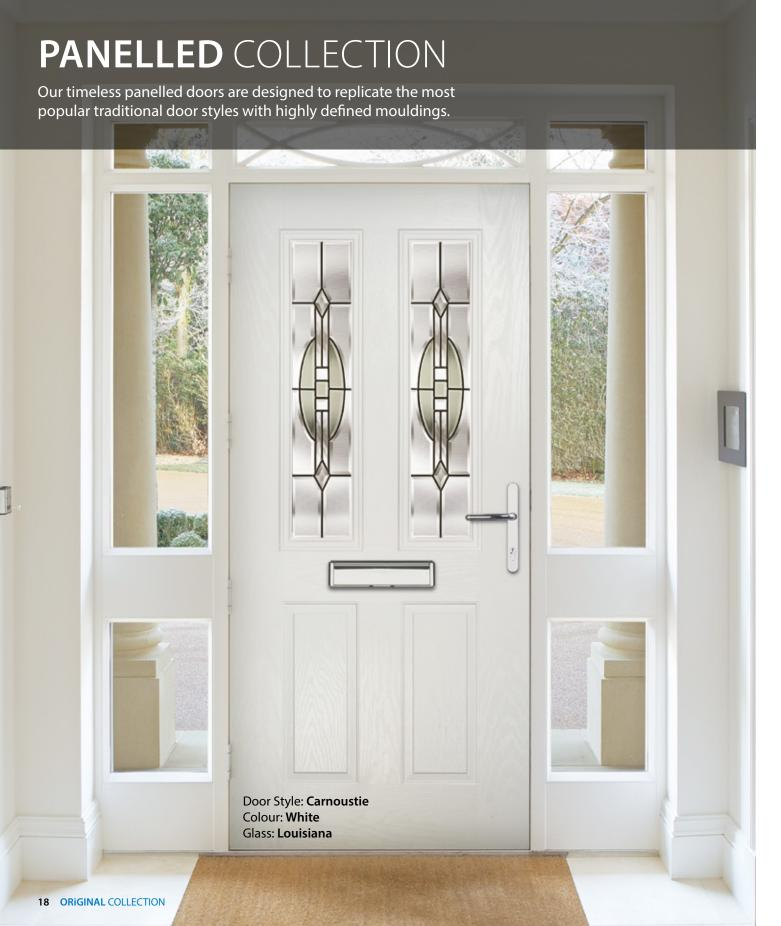








TRADITIONAL SERIES



Door hardware for illustrative purposes. See pages 52 - 54 for hardware available.



TROON

Colour: Cotswold Glass: Hathaway



PINEHURST

Colour: Blue Glass: Cubic



PENINA

Colour: Victory Blue Glass: Trio Diamond



BIRKDALE

Colour: Cream White Glass: **Bloomsbury**



MUIRFIELD

Colour: Chartwell Green Glass: Belgravia



MUIRFIELD SOLID

Colour: Shadow





*Numbers is a bespoke glass design, customised to suit your number/ letter requirements. We use a standardised font but the position and scale may differ according to the number of characters requested.

PORTRUSH

Colour: Military Grey Glass: Numbers*



11 Grid available

TURNBERRY

Colour: **Agate Grey** Glass: **Synergy**



RIVIERA

Colour: **Mulberry** Glass: **Impression**



LYTHAM

Colour: **Green**Glass: **Impression**



ST ANDREWS

Colour: **Golden Oak**Glass: **Louisiana**



SUNBURST

Colour: **Blue** Glass: **Satin**



Door hardware for illustrative purposes. See pages 52 - 54 for hardware available.



EATON

Colour: Mulberry Glass: Casino



EATON 4 GRID

Colour: Slate Glass: 4 Bevel



TATTON

Colour: Black Glass: Skyscraper



TATTON 4 GRID

Colour: Silver Grey Glass: Optimal



KNIGHTSBRIDGE

Colour: Sage Glass: Louisiana



KNIGHTSBRIDGE SOLID

Colour: Victory Blue

FARMHOUSE COLLECTION Door hardware for illustrative purposes. Including 7 different styles. A grooved, panelled look giving a cottage feel. See pages 52 - 54 for hardware available.

Door Style: **Belfry** Colour: **Cotswold**

Glass: Cubic



BELFRY 3 Colour: Clotted Cream Glass: Tranquility Zinc



CHANTILLY Colour: Sandstone Glass: Impression



PEVERO Colour: Clay Glass: **Graphite**



Colour: Anthracite Grey Glass: Louisiana



FARMHOUSE SOLID

Colour: Irish Oak



SUNNINGDALE Colour: Stormy Seas Glass: Artemis



CONTEMPORARY SERIES

CONTEMPORARY SERIES

Door hardware for illustrative purposes. See pages 52 - 54 for hardware available.



GLENEAGLES 4 GRID

Colour: Green Glass: Optimal




KINGS

Colour: **Agate Grey** Glass: **Tectronic**



GROVE

Colour: Clotted Cream Glass: Metropolis



OULTON

Colour: Citrine Glass: Skyscraper



FLUSH COLLECTION



Door hardware for illustrative purposes. See pages 52 - 54 for hardware available.



Right option available



Colour: Mushroom Glass: Skyscraper



OAKMONT

Colour: Diablo Glass: Tectronic



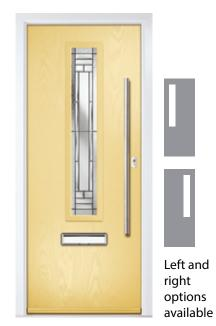
AUGUSTA LONG

Colour: Bahia Blue Glass: Athena



VILAMOURA

Colour: Emerald Glass: Cubic



AUGUSTA

Left and

available

right

Colour: Citrine Glass: Louisiana



CHANTILLY

Colour: Sage Glass: Victorian Boarder

CONTEMPORARY SERIES





SEMINOLE 3 LEFT

Colour: Putty Glass: Prestige



SEMINOLE 4 LEFT

Colour: Slate Glass: Satin



SEMINOLE 3

Colour: Chartwell Green Glass: Palazzo



SEMINOLE 4

Colour: White Glass: Tectronic



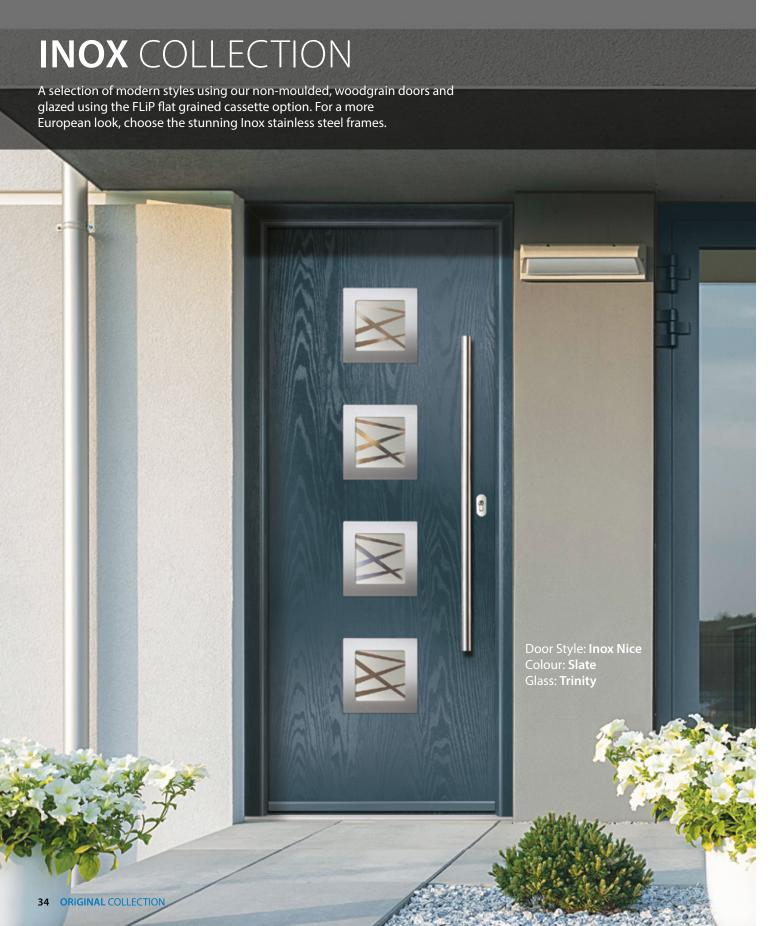
SEMINOLE 3 RIGHT

Colour: Mulberry Glass: **Graphite**



SEMINOLE 4 RIGHT

Colour: Clay Glass: Cubic



Door hardware for illustrative purposes. See pages 52 - 54 for hardware available.



Links option



Colour: Sage Green Glass: Cubic



INOX MONACO

Colour: Victory Blue Glass: **Graphite**



INOX LYON

Colour: Nimbus Glass: Mercury



FLiP BARCELONA

option

available

Colour: Stormy Seas Glass: Tokyo



INOX MUNICH

Colour: Twilight Glass: Aspen



Right option available

FLiP Cassette option

FLiP BARCELONA

Colour: Anthracite Grey Glass: Louisiana



DESIGNER SERIES



Door hardware for illustrative purposes. See pages 52 - 54 for hardware available.





MONZA II AUGUSTA LONG

Colour: Dusky Pink Glass: Louisiana Rose Gold



MONZA II OAKMONT

Colour: Stormy Seas Glass: Cubic



MONZA II AUGUSTA

Colour: Mulberry Glass: Quantum



option available

Silver

Colour: Silver Grey Glass: **Graphite**

MONZA II INOX NICE





MONZA II SQUARE 3

Colour: Stone Grey Glass: **Space**



MONZA II INOX MONACO

Colour: Anthracite Grey Glass: Cubic

Black


option

available

Door hardware for illustrative purposes. See pages 52 - 54 for hardware available.







LINKS SQUARE 4

Colour: Stormy Seas Glass: **Graphite**

available as silver

also available as black option

LINKS INOX MUNICH

Colour: Blue Glass: Luxor

LINKS AUGUSTA LONG

Colour: Pale Pink Glass: Skyscraper



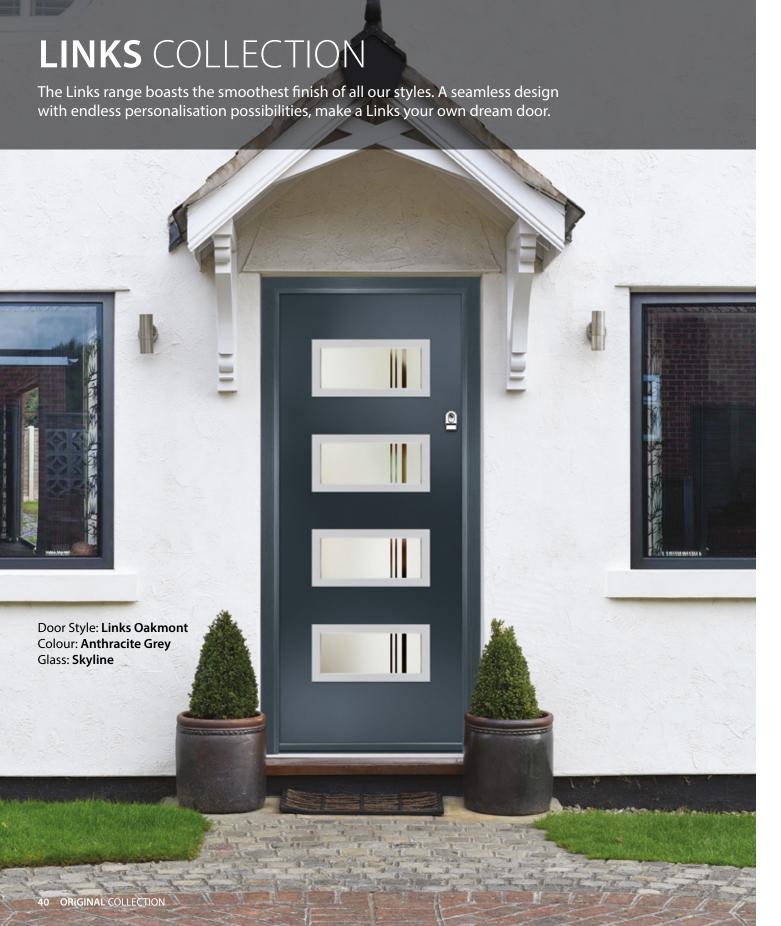
LINKS COPENHAGEN

Colour: Florida Glass: Tectronic



LINKS INOX NICE

Colour: Clay Glass: Cubic





SIDEPANEL OPTIONS

For homes with larger openings, we offer a range of panelled and flush sidelight options. This option is available with full, matching decorative glass. Size restrictions apply.




CARNOUSTIE

Sidelight Style: Medinah Colour: **Agate Grey** Glass: Tiffany



LYTHAM


Sidelight Style: Carnoustie Colour: Mulberry Glass: **Trio Diamonds**





TRADITIONAL SERIES




DOOR STYLES

















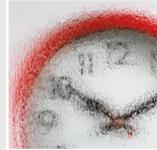
Minster™

Stippolyte™

Satin™

Cotswold™










Charcoal Sticks™

Contora™

Florielle™

Mayflower™









Oak™

Digital™

Chantilly™

Pelerine™

©Images are copyright of Pilkington United Kingdom Limited.

GLAZING OPTIONS

TRADITIONAL

Jazz

Artisan


Birchwood


Decorative glass transforms doors and makes a personal statement. We offer a range of styles to suit all budgets and tastes from contemporary styling to traditional choices.

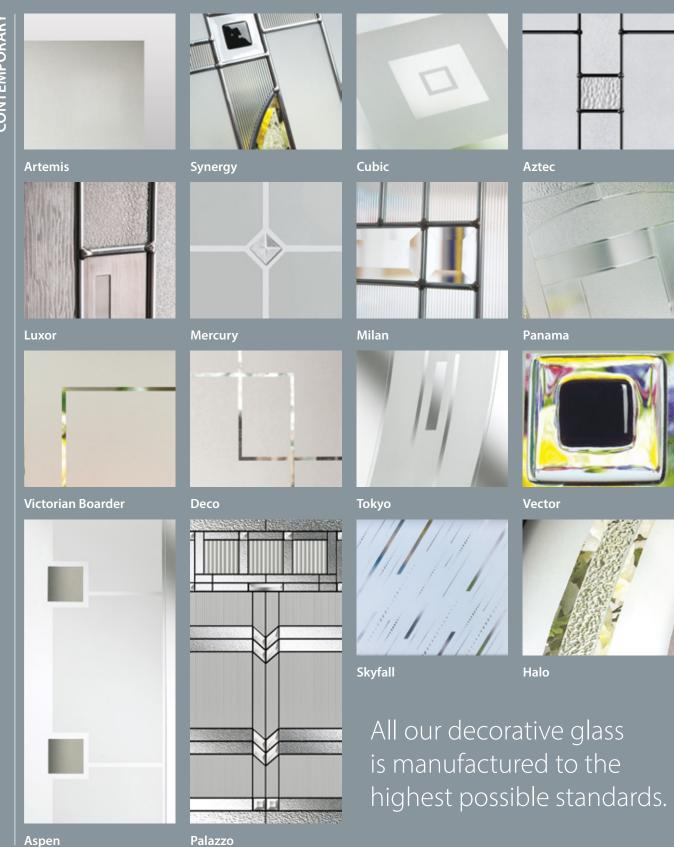
4 Bevel


Astoria

Bloomsbury




















GLASS AVAILABILITY

	TRADITIONAL																			
	Carnoustie / Knightsbridge	Birkdale	Penina	Pinehurst	Troon	Muirfield	Riviera	Portrush	Sunburst	Lytham/Tatton	Lytham / Tatton 4Grid	Lytham / Tatton 9Grid	Tumberry	Tumberry 11Grid	St Andrews	Belfry 1 & 3	Pevero	Sunningdale	Eaton / Merion	Eaton / Merion 4Grid
4 Bevel Square				•												•	•		•	•
Artemis	•	•	•	•	•	•	•	•								•	•	•	•	
Artisan	•	•	•																	
Astoria	•	•	•																	
Aztec													•							
Belgravia	•	•	•	•	•	•										•	•	•	•	
Birchwood	•	•	•		•	•	•	•										•		
Bloomsbury	•	•	•			•		•		•			•							
Blossom																			•	
Bold Pink										•										
Carrington	•	•	•																	
Casino										•									•	
Cubic	•	•	•	•		•										•	•			
Deco																				
Diamonte	•	•	•																	
Empire	•	•	•																•	
Essence															•					
Geometric																			•	
Grange																•	•			
Graphite	•	•	•	•												•	•	•		
Hathaway					•	•	•	•							•			•		
Hive																		•		
Impression	•	•	•		•	•	•	•		•					•			•		
Jazz																			•	
Kew	•	•	•												•			•		
Lanesborough	•	•	•																	
Lavish																			•	
Louisiana	•	•	•	•	•	•				•					•	•	•	•	•	
Louisiana Rose Gold	•	•	•		•	•												•	•	
Metropolis	•	•	•		•	•				•								•	•	
Milan	•	•	•																	
Numbers							•	•		•								•		
Onyx													•							
Optimal									•		•	•		•						•
Palazzo	•	•	•			•				•									•	
Panama															•					
Peak								•												
Prestige	•	•	•		•	•	•	•										•		
Skyfall				•												•	•			
Skyscraper	•	•	•							•					•				•	
Soul Pink	•	•	•																	
Space				•												•	•			
Speakeasy																			•	
Spirit Pink	•	•	•																	
Stardrop							•	•										•		
Synergy													•							
Tectronic	•	•	•		•	•												•		
Tiffany	•	•	•												•	П				
Tranquility Zinc	•	•	•	•		•							•		•	•	•			
Trinity				•					П					П		•	•			
Trio Diamond	•	•	•		•	•	•	•	П	•				П				•		
Victorian Border	•	•	•	•	•	•	•	•		•			•	Н	•	•	•	•	•	
	_	_		_	_		_			_		_		_		_	_	_		_

								CON	ITFM	POR	ARY							
	Chantilly	Seminole 3 / 4/5	Vilamoura	Oakmont/Copenhagen	Augusta	Augusta Long	Square 3 & 4	Inox Nice	lnox Lyon	Inox Munich	Inox Monaco	Inox Barcelona	FLiP Barcelona	Gleneagles	Gleneagles 4Grid	Kings	Grove	Oulton .
4 Bevel Square							•											
Artemis	•	•	•		•	•	•						•			•		•
Aspen										•								
Athena						•												
Belgravia		•	•	•			•						•			•		
Birchwood	•	•	•										•			•		
Bloomsbury	•	•	•										•			•	•	
Blossom																•		
Cubic		•	•	•			•	•	•		•		•			•		
Deco					•	•												•
Etch Lines					•	•												•
Graphite		•	•		•	•	•	•	•	•	•			•		•		•
Halo												•						
Hathaway													•					
Impression	•	•	•		•	•							•	•		•	•	•
Indulgence Grey														•				
Lanesborough						•												
Lotus				•	•	•								•				
Louisiana		•	•		•	•	•						•	•				
Louisiana Rose Gold		•	•		•	•							•	•				
Luxor					•	•				•	•							•
Mercury		•						•	•									
Metallic				•														
Metropolis		•	•		•													
Numbers	•				•	•												
Optimal															•			
Palazzo		•	•		•	•							•			•	•	•
Peak	•																	
Prestige	•	•	•										•					
Quantum					•	•					•							•
Skyfall				•			•											
Skyline				•				•	•									
Skyscraper					•	•				•	•			•				•
Space							•	•										
Stardrop	•																	
Synergy										•				•		•		
Tectronic		•	•	•		•							•					
Tiffany						•												
Tokyo												•						
Tranquility Zinc		•	•				•						•			•		
Trinity						•	•	•	•									
Trio Diamond	•	•	•			•												
Tron				•														
Vector								•										
Victorian Border	•	•	•	•	•	•	•						•	•		•	•	•

	Monza Augusta Long	Monza Augusta	Monza Square 3 & 4	Monza Oakmont	Monza Inox Nice	Monza Inox Monaco	Links Square 3 & 4	Links Oakmont/Copen	Links Augusta	Links Augusta Long
4 Bevel Square			•				•			
Artemis	•	•	•				•		•	•
Athena	•									•
Belgravia			•	•			•	•		
Cubic			•	•	•	•	•	•		
Deco	•	•							•	•
Etch Lines	•	•							•	•
Graphite	•	•	•		•	•	•		•	•
Impression	•	•							•	•
Lanesborough	•									•
Lotus	•	•		•				•	•	•
Louisiana	•	•	•				•		•	•
Louisiana Rose Gold	•	•							•	•
Luxor	•	•				•			•	•
Mercury					•					
Metallic				•				•		
Metropolis		•							•	
Numbers	•	•							•	•
Palazzo									•	•
Quantum	•	•				•			•	•
Skyfall			•	•			•	•		
Skyline				•	•			•		
Skyscraper	•	•		•		•			•	•
Space			•		•		•			
Tectronic	•			•				•		•
Tiffany	•									•
Tranquility Zinc			•				•			
Trinity	•		•		•		•			•
Trio Diamond	•									•
Tron				•				•		
Vector					•					
Victorian Border	•	•	•	•			•	•	•	•

DESIGNER



Care & Maintenance

Your new door should keep you safe and secure for years to come however with all products and especially those that are exposed to the elements we recommend that you carry out a care and maintenance routine:

- Door frames should be washed with warm soapy water.
- The door leaf should only be cleaned using warm water or non-aggressive composite door wipes. No solvent-based product or abrasives should be used as these will damage the surface of the skin.
- External glass should be cleaned with warm soapy water and cleaned with a proprietary glass cleaner.
- Maintenance of the door may be required to maintain any guarantees from the installer. Hinges should be lubricated with engineering oil. Cylinders can be lubricated with Teflon-based products only, as other oils may cause degradation. If necessary, a small amount of lubricant can be applied to the moving parts such as letterplates, handles and knockers.





www.idealwindowsolutions.co.uk Email: enquiries@idealwindowsolutions.co.uk

Visit our stunning Fareham or Chichester Showrooms



Fareham Showroom:

The Unity Building
Fort Fareham Industrial Site
Fareham,
Hampshire PO14 1AH

Call: **01329 238399**



Chichester Showroom:

8 Market Road Chichester West Sussex PO19 1JW

Call: **01243 790154**